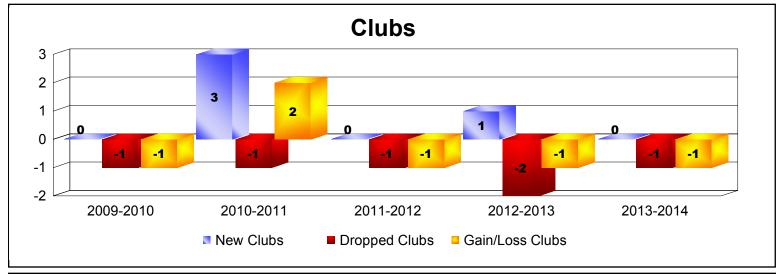
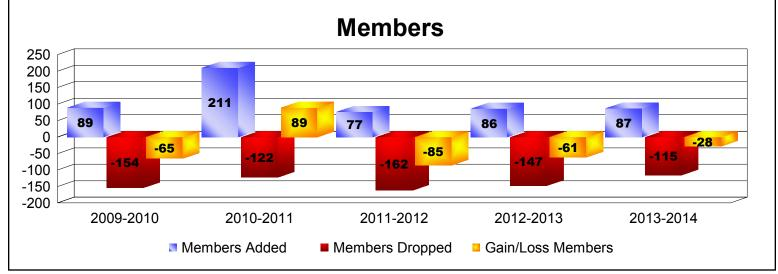
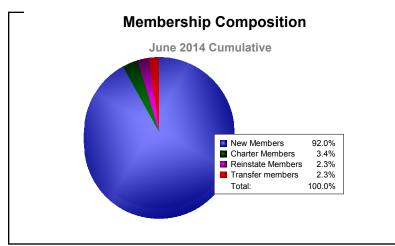
District 8 O

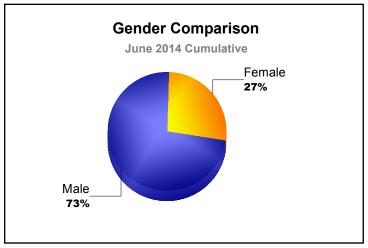
As of June 2014 Cumulative

Year	New Clubs	Dropped Clubs	Gain/ Loss Clubs	New Members	Charter Members	Reinstate Members	Transfer Members	Total Member Added	Total Members Dropped	Gain/ Loss Members
2009-2010	0	-1	-1	80	1	5	3	89	-154	-65
2010-2011	3	-1	2	84	119	4	4	211	-122	89
2011-2012	0	-1	-1	75	0	2	0	77	-162	-85
2012-2013	1	-2	-1	54	27	4	1	86	-147	-61
2013-2014	0	-1	-1	80	3	2	2	87	-115	-28
Average	1	-1	0	75	30	3	2	110	-140	-30









MBR0065 Page 1 of 1 9/2/2014 12:32:00PM